





Safe Harbour Statement

Certain statements in this presentation constitute "forward-looking statements" within the meaning of the Private Securities Litigation Reform Act of 1995 and Canadian securities legislation. Such forward-looking statements involve known and unknown risks, uncertainties and other factors which may cause the actual results, performance or achievements of the Company, or other future events, including forecast production, earnings and cash flows, to be materially different from any future results, performances or achievements or other events expressly or implicitly predicted by such forward-looking statements. Such risks, uncertainties and other factors include, but are not limited to, factors associated with fluctuations in the market price of precious metals, mining industry risks, recent operating losses, uncertainty of title to properties, risk associated with foreign operations, environmental risks and hazards, proposed legislation affecting the mining industry, litigation, governmental regulation of the mining industry, properties without known mineable reserves, uncertainty as to calculations of reserves, mineral deposits and grades, requirement of additional financing, uninsured risks, competition, dependence on key management personnel, potential volatility of market price of the Company's common shares, dilution and certain anti-takeover effects. Such information contained herein represents management's best judgment as of the date hereof based on information currently available. The Company does not intend to update this information and disclaims any legal liability to the contrary.

Cautionary Note concerning estimates of Measured, Indicated and Inferred Mineral Resources

This presentation uses terms that comply with reporting standards in Canada and certain estimates are made in accordance with Canadian National Instrument 43-101 ("NI 43-101"). NI 43-101 is a rule developed by the Canadian Securities Administrators that establishes Canadian standards for all public disclosure an issuer makes of scientific and technical information concerning mineral projects. These standards differ significantly from the requirements of the U.S. Securities and Exchange Commission ("SEC"), and mineral resource information contained herein may not be comparable to similar information disclosed by United States companies.

This presentation uses the terms "indicated mineral resources" and "inferred mineral resources" to comply with reporting standards in Canada. We advise United States investors that while such terms are recognized and required by Canadian regulations, the SEC does not recognize them. United States investors are cautioned not to assume that any part or all of the mineral deposits in such categories will ever be converted into mineral reserves under SEC definitions. These terms have a great amount of uncertainty as to their existence, and great uncertainty as to their economic and legal feasibility. Therefore, United States investors are also cautioned not to assume that all or any part of the "indicated mineral resources" or "inferred mineral resources" exist. In accordance with Canadian rules, estimates of "inferred mineral resources" cannot form the basis of feasibility or other economic studies. It cannot be assumed that all or any part of the "indicated mineral resources" or "inferred mineral resources" will ever be upgraded to a higher category.

The Azucar Advantage

🔆 Azucar Minerals



Drill pad at Norte zone

El Cobre: Top Tier Au/Cu Porphyry Target:

- Sea-level near power, ports, and roads
- Five porphyry centres to date along ~4-5km strike
- > Drilling success at early stage targets, such as:
 - Norte Resource Announced Fall 2020
 - Villa Rica (2017): 94.0m @ 1.36% Cu
 - Porvenir (2017): 108.0m @ 0.88 g/t Au and 0.29% Cu
 - New Alteration Vector / Deep IP target

Endorsement:

Newcrest Mining holds ~ 19.9%



Norte zone path to Hole 20

Experienced Team:

- Poliquins have > 25 yrs experience in Mexico
- Caballo Blanco (0.6Mozs Au), Ixtaca (~4Mozs AuEq), El Cobre (porphyry system)
- Fully staffed project team
- Access to global porphyry deposit expertise
- **Drill Program Underway:**
- Currently drilling mineral vector/deep IP target

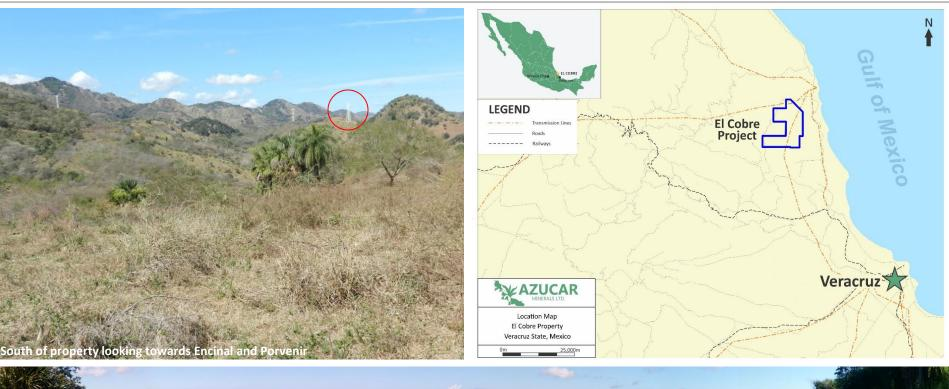
Capitalization Structure



Major Shareholder	ſS	Directors and Officers						
Newcrest Mining	19.9%	Duane Poliquin, Chairman	Fuad Sillem, Director					
Management/Directors	4.7%	Morgan Poliquin, Pres., CEO, Director	Grant Hendrickson, Director					
Almadex Minerals Ltd.	5.0%	Doug McDonald, EVP, Director	Korm Trieu, CFO					

El Cobre: Excellent Location

XAzucar Minerals

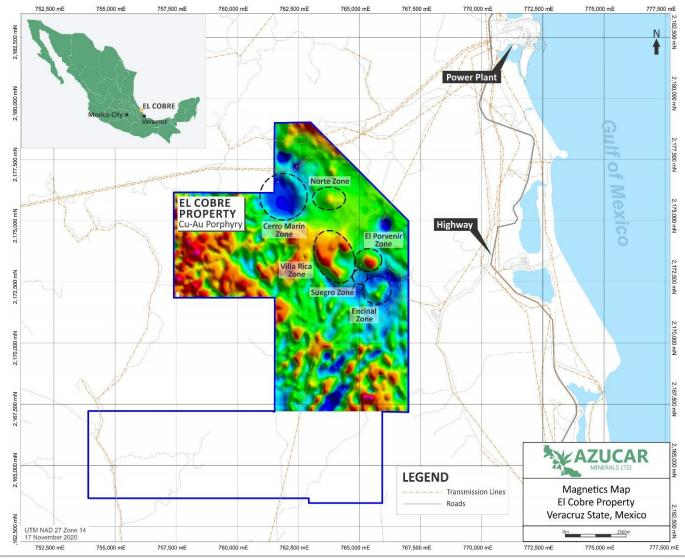




TSX-V: AMZ | OTCQB: AXDDF | www.azucarminerals.com

El Cobre: Top-tier targets near infrastructure

- > Large outcropping Cu-Au porphyry system in Veracruz State, Mexico. ~11,860 Ha claim
- Sea-level, 10 km to power plant; crossed by power grid, 4km to Pan American Hwy



Cost Effective Exploration

XAzucar Minerals

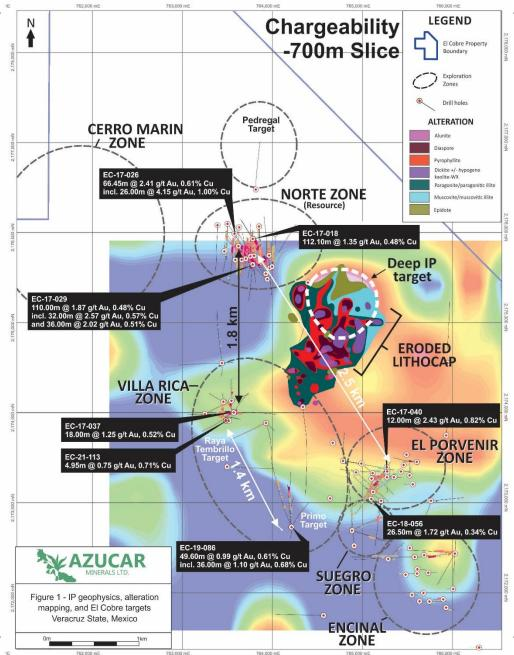
> Excellent (road/trail) access plus inexpensive drilling means cost effective exploration

> Increases odds of further, non-dilutive discovery





El Cobre: Target Rich Environment



- Drilling has demonstrated 5 porphyry systems to date over approx. 4 - 5km strike
- Initial Norte resource announced September 2020 (see page 9)
- Past drill campaigns identify significant porphyry Cu/Au assays from multiple targets (see figure; note scale)
- The known porphyry mineralisation, including the Norte deposit, appears to mantle and surround the new eroded lithocap target (see page 24) in a roughly arcuate zone of high magnetic response
- High grade intersections to date from these targets highlight the potential for significant mineral endowment and for higher grade porphyry mineralisation

El Cobre: Selected Drill Results Overview

El Cobre (100%): Multiple Porphyries along ~4km trend

- Key targets which have been drilled (below) occur along 4km trend:
 - **Norte target:** Resource announced Fall 2020:
 - Indicated Resource of 1.2M ozs AuEq (47.2Mt of 0.49g/t Au, 0.21% Cu, and 1.4 g/t Ag);
 - Inferred Resource of 1.4M ozs AuEq (64.2Mt of 0.42g/t Au, 0.18% Cu, and 1.3 g/t Ag)
 - Amenable to Open Pit mining method
 - Villa Rica target: Drilling has hit enriched Cu zone and hypogene from near surface. Sample intersections:
 - EC 17-041: 94.0m @ 1.36% Cu and 0.07 g/t Au;
 - EC 19-069: 168.1m @ 0.56 g/t Au and 0.29% Cu (incl. 77.5m @ 0.78 g/t Au and 0.35% Cu)
 - **El Porvenir target: 2017** hole hit significant fresh hypogene porphyry Cu/Au mineralization:
 - EC 17-040: 108.0m @ 0.88 g/t Au and 0.29% Cu
 - **Encinal target:** Limited 2017 drilling hit highlight of:
 - EC 17-025: 34.47m @ 0.73 g/t Au and 0.20% Cu
- New Suegro and Primo targets discovered in 2019; multiple additional target areas supported by mapping, soil sampling, alteration mapping and geophysics.

Norte Zone Initial In-Pit Resource Estimate¹

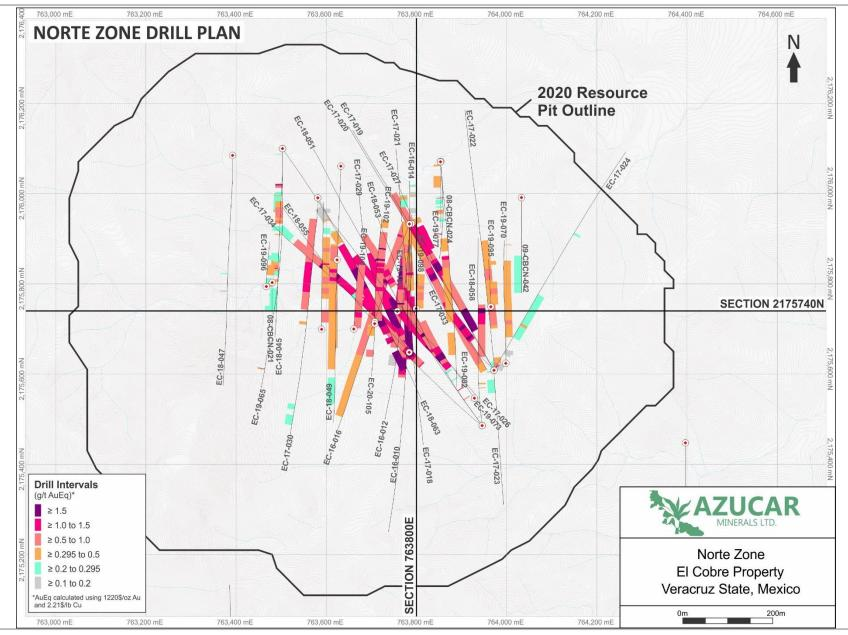
	Cutoff	in situ		l	n Situ Grade	In situ Metal Content				
	(NSR \$US/t)	(ktonnes)	nes) Au (gpt) Cu (%) Ag (gpt) AuEqv (gpt) CuEqv (%) Au (k0						Cu (Mlbs)	AuEq (kOz)
	9	51,134	0.47	0.20	1.3	0.73	0.58	766	228	1,207
Indicated	12	47,211	0.49	0.21	1.4	0.77	0.61	748	221	1,175
indicated	20	42,923	0.52	0.22	1.4	0.82	0.65	723	211	1,131
	25	34,711	0.59	0.24	1.5	0.91	0.72	660	187	1,020

	Cutoff	in situ		l	n Situ Grade	In situ Metal Content				
	(NSR \$US/t)	(ktonnes)	Au (gpt)	Cu (%)	Ag (gpt)	AuEqv (gpt)	CuEqv (%)	Au (kOz)	Cu (Mlbs)	AuEq (kOz)
	9	86,821	0.34	0.16	1.2	0.55	0.43	949	298	1,531
Informed	12	64,191	0.42	0.18	1.3	0.66	0.52	860	254	1,354
Inferred	20	51,617	0.48	0.20	1.4	0.74	0.58	792	224	1,226
	25	37,381	0.57	0.22	1.5	0.86	0.68	685	182	1,036

¹ For assumptions and information relating to the NSR cut-off and equivalency calculations, please see the slide titled "additional notes" at the end of this presentation.

- Gold-dominant porphyry with important copper content
- Significant pit-constrained resource established at the first of several high-quality target areas at El Cobre
- > Potential for resource expansion at depth
- > Excellent infrastructure suggests low-cost threshold for economic mineralisation

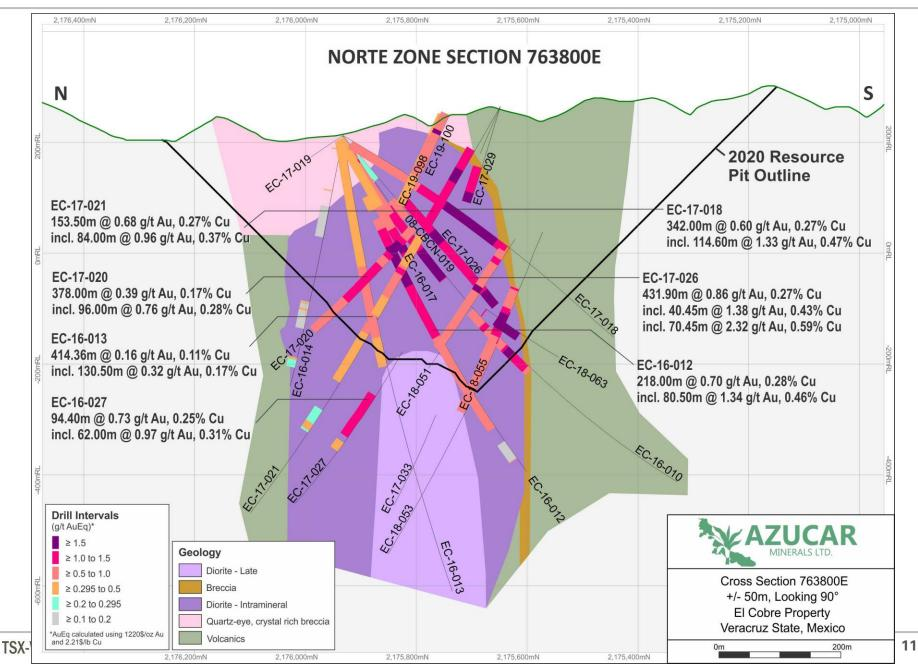
El Cobre: Norte Zone: Drill Plan Map



TSX-V: AMZ | OTCQB: AXDDF | www.azucarminerals.com

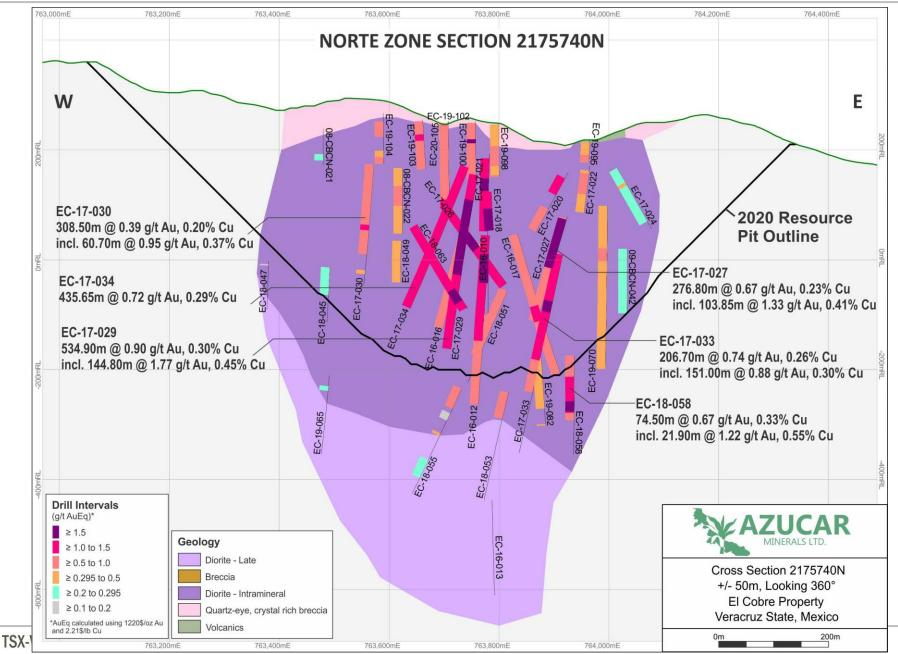
Norte Zone Section 763800E





Norte Zone Section 2175740N

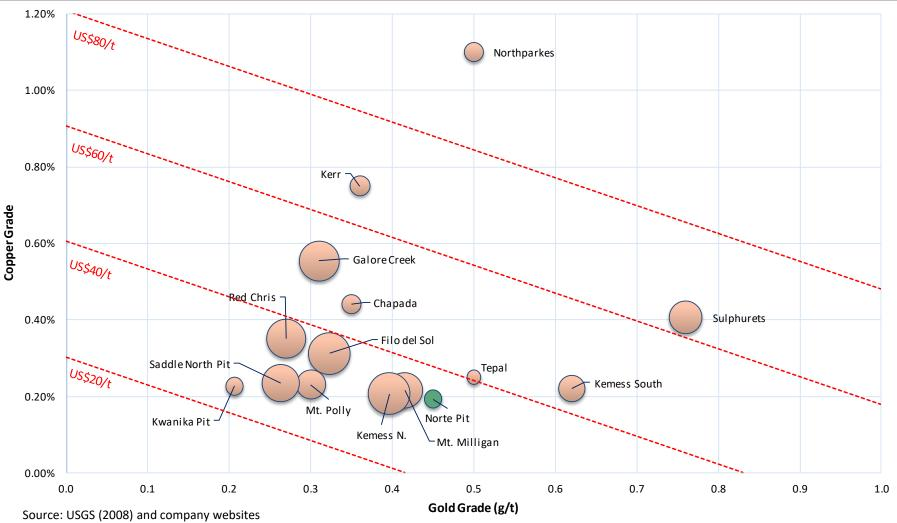
XAzucar Minerals



12

Norte Zone and other Existing Deposits

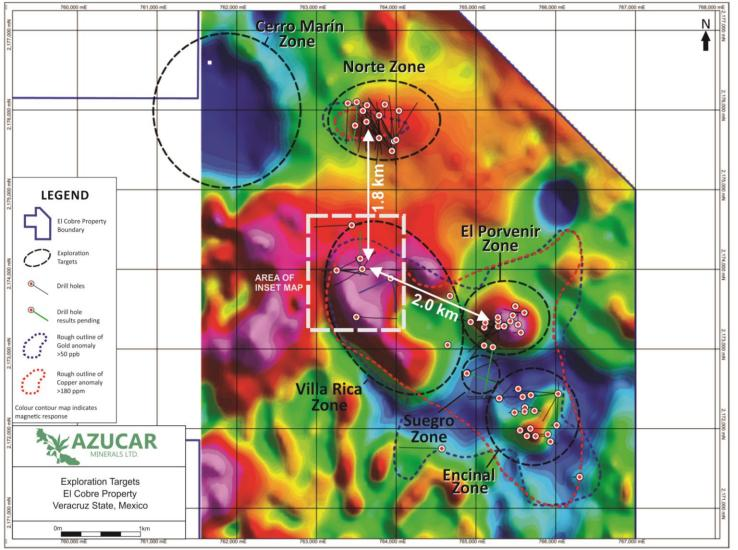
XAzucar Minerals



¹ Value/tonne lines use US\$1500/oz Au and US\$3.00/lb Cu, and assume 100% recoveries.

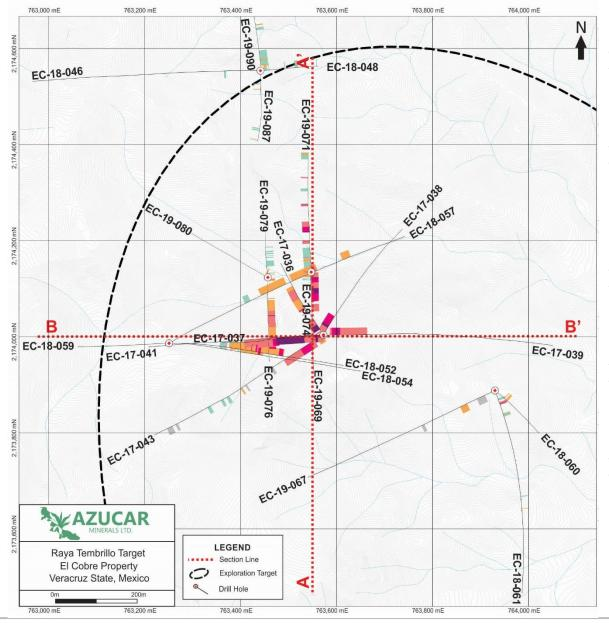
- > Norte grades compare well with other known Au/Cu porphyry deposits
- > The favourable infrastructure at El Cobre suggests low threshold for economic mineralization.

El Cobre: Villa Rica Zone (Raya Tembrillo)



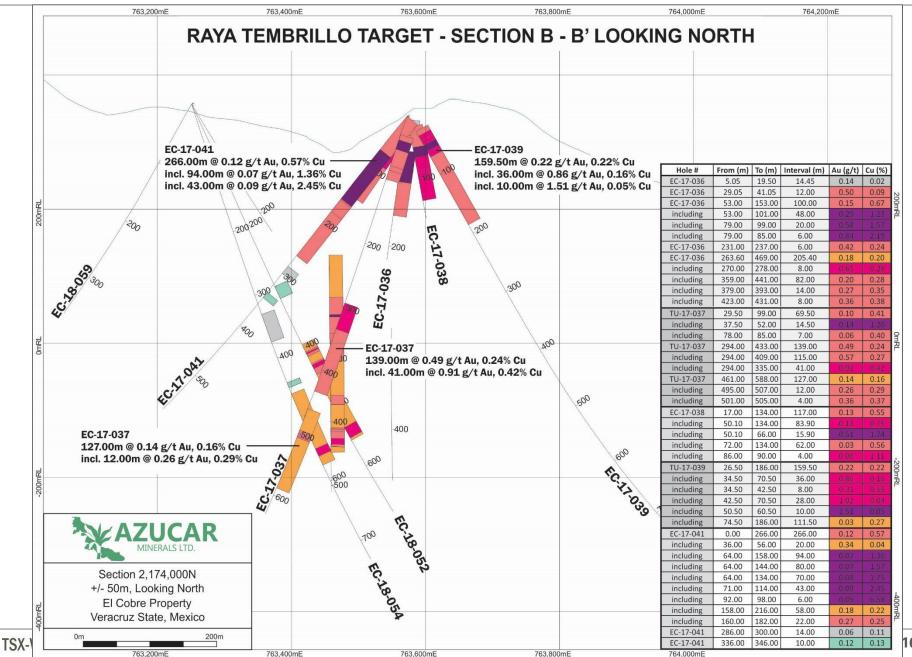
- Villa Rica is one of the most compelling geophysical and geochemical targets at El Cobre
- Results of first ever drilling were announced in Dec. 2017
- Drilling initially focused on the northern portion of the anomaly ("Raya Tembrillo") where outcropping Au-rich stockwork was discovered in 2017

El Cobre: Villa Rica (Raya Tembrillo) Drill Plan XAzucar Minerals



- In Dec 2017, Azucar announced first-ever results from drilling at Villa Rica
- Drilling started at the Raya Tembrillo zone, where goldrich porphyry stockwork had been identified earlier in 2017
- Drilling cut a chalcocite dominant enriched copper zone from near surface
- Results included 94M of 1.36%
 Cu and 0.07 g/t Au, and 100M
 of 0.67% Cu and 0.15 g/t Au
- Drilling in 2019 (hole EC-19-069) hit 168.1M @ 0.56 g/t gold and 0.29% copper, including 77.50M @ 0.78 g/t gold and 0.35% copper

El Cobre: Villa Rica (Raya Tembrillo) Section XAzucar Minerals

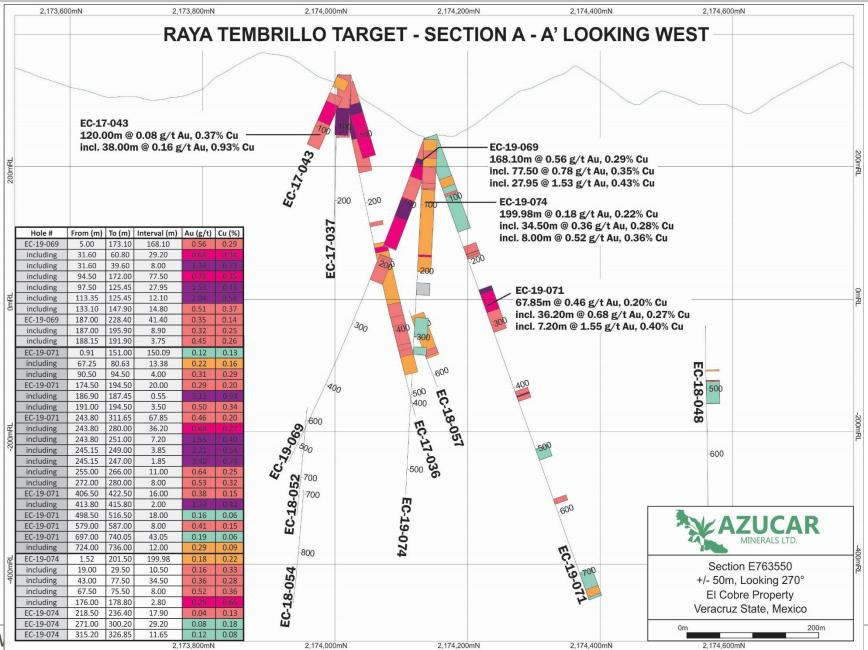


16

El Cobre: Villa Rica (Raya Tembrillo) Section

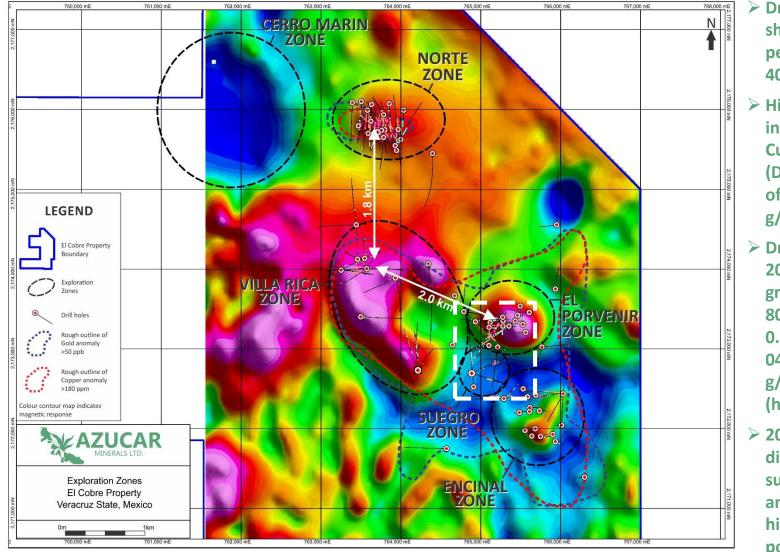
Azucar Minerals

17



TSX-V

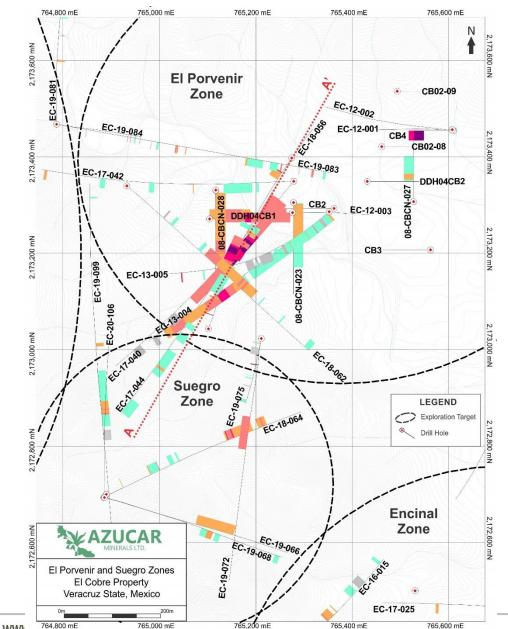
El Cobre: El Porvenir and Suegro Zones



- Drilling at Porvenir has shown the system persists to at least 400m depth
- Historic intersections include 290M of 0.16% Cu and 0.39 g/t Au (DDH04CB1) and 106M of 0.23% Cu and 0.36 g/t Au (EC-13-004)
- Drilling in 2017 and 2019 have hit higher grade zones including 80M of 1.11 g/t Au and 0.36% Cu (hole EC 17-040) and 72.5M of 0.99 g/t Au and 0.26% Cu (hole EC 18-056)
- 2019 Suegro zone discovery in an area of subdued magnetics, and low Zn, Mn in soil, highlights discovery potential at El Cobre

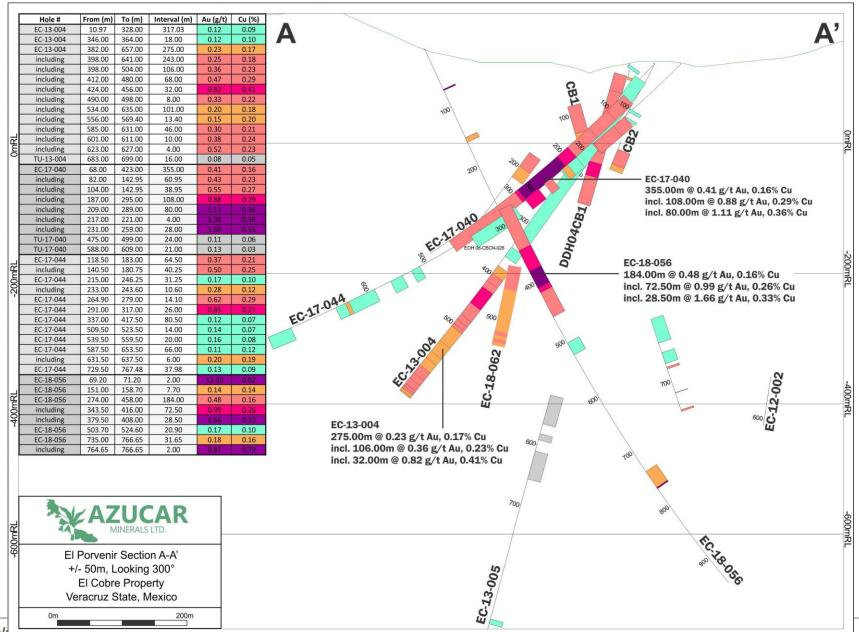
El Cobre: El Porvenir and Suegro Plan Map

Azucar Minerals

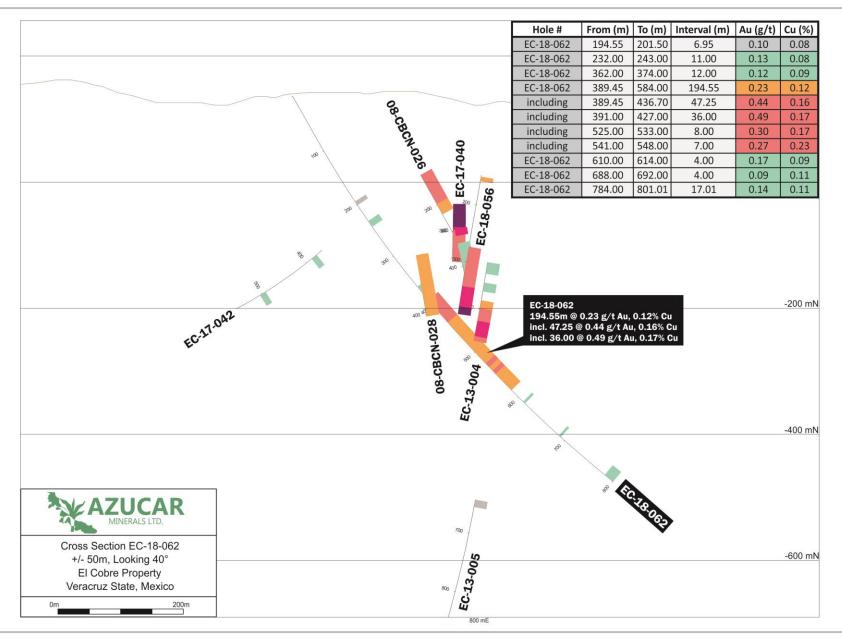


TSX-V: AMZ OTCQB: AXDDF WWW. 764,800 mE 765,00

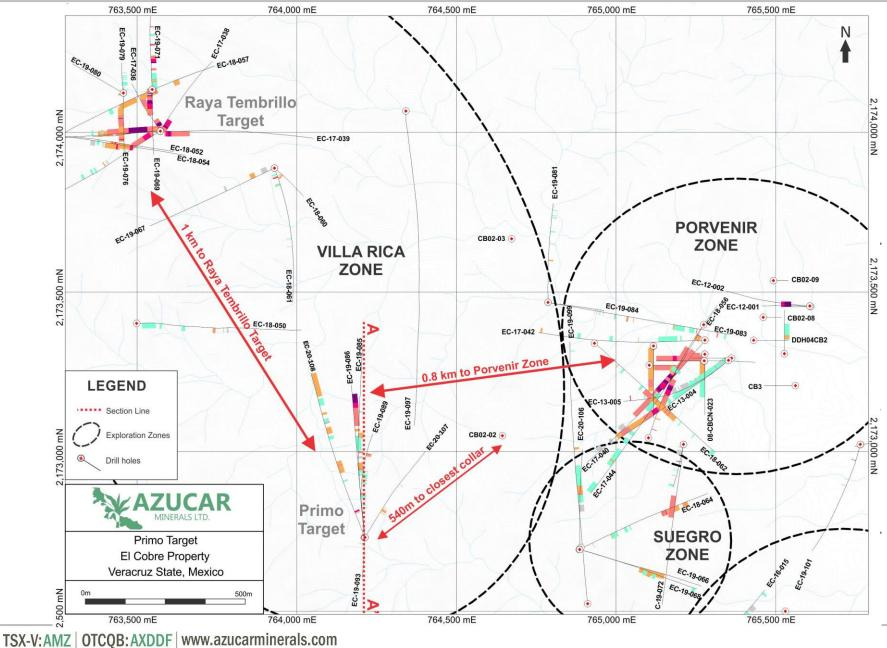
El Cobre: El Porvenir Section



El Cobre: El Porvenir Section 062



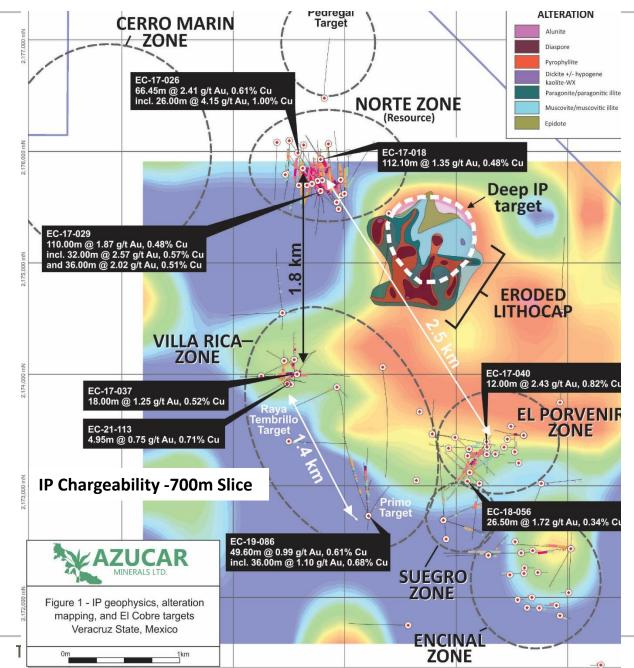
El Cobre: Primo Target Area



El Cobre: Primo Target Area Drill Section

Chi Luding 250.00 150.00 150.00 150.00 150.00 EC 130.085 332.00 401.45 8.45 0.20 0.20 Including 400.7 401.45 8.45 0.20 0.20 Including 400.7 401.45 8.45 0.20 0.29 Including 400.7 401.45 8.45 0.20 0.29 IN 19.086 757.0 57.75 0.22 0.00 0.11 0.12 IV 19.086 248.5 5.85 0.21 0.00 0.00 0.05 IV 19.086 448.50 49.10 0.60 0.22 0.26 0.01 IV 19.086 448.00 48.00 0.00 0.23 0.26 0.01 0.12 0.12 IV 19.086 58.00 7.60 0.22 0.06 0.02 0.04 0.06 0.02 0.06 0.02 0.06 0.02 0.06 0.02 0.06 0.02 0.06 0.02 0.06 0.02 <th></th> <th></th> <th>74,000mN</th> <th></th> <th>2,173,750mN</th> <th></th> <th>2,173,500m</th> <th>N 2,173,250m</th> <th>N 2,173,00</th> <th>0mN</th> <th>2,172,750mN</th> <th>2,172,500</th> <th>DmN</th> <th>2,172,250mN</th>			74,000mN		2,173,750mN		2,173,500m	N 2,173,250m	N 2,173,00	0mN	2,172,750mN	2,172,500	DmN	2,172,250mN
EC130035 205.00 210.25 5.25 0.60 0.26 Including 205.00 205.50 21.50 0.10 210 Including 226.00 225.50 0.50 0.26 210 Including 226.00 326.50 21.50 0.50 0.20 0.28 Including 426.00 326.50 0.50 0.00 0.48 0.26 0.20 Including 400.70 401.45 0.75 0.98 173 0.22 0.04 IV139.06 225.00 235.00 0.50 0.15 0.14 0.12 0.14 0.12 IV139.06 228.50 235.00 0.22 0.04 0.14 0.12 0.14 0.12 IV139.06 405.00 412.40 18.00 0.11 0.12 0.14 0.12 0.14 0.12 0.14 0.12 0.14 0.12 0.14 0.12 0.14 0.12 0.14 0.14 0.12 0.14 0.14 0.14 0.14 0.14 0.14 0.15 0.16 0.14 0.15 </th <th>_</th> <th></th> <th></th> <th></th> <th><u> </u></th> <th></th> <th></th> <th></th> <th></th> <th>A ZONE</th> <th>- Primo</th> <th>Target</th> <th>-</th> <th></th>	_				<u> </u>					A ZONE	- Primo	Target	-	
CL-12/002 J.26.00 J.26.00 OLA OLA Including J.26.00 J.26.00 OLA OLA EC-19-085 J.30.00 J.26.00 J.26.00 J.26.00 Including Advo.77 M.14 N.75 OLA EC-19-085 J.55.00 O.50 J.20 OLA EC-19-085 J.55.00 O.50 J.20 OLA TU-19-086 J.26.00 J.55.00 O.50 J.20 TU-19-086 J.55.00 J.55.00 O.11 O.12 TU-19-086 H40.00 H40.00 O.00 O.11 O.12 TU-19-086 H40.00 H40.00 O.20 O.31 O.11 O.12 TU-19-086 H40.00 H40.00 O.20 O.22 O.31 O.11 O.12 TU-19-086 H40.00 O.20 O.20 O.22 O.23 O.20 O.22 O.24 O.20 O.24	1			125-125/11-12-250		11	25.200 A.S.C.			A LUNE	1 11110	iaiget		
CL-12/002 J.26.00 J.26.00 OLA OLA Including J.26.00 J.26.00 OLA OLA EC-19-085 J.30.00 J.26.00 J.26.00 J.26.00 Including Advo.77 M.14 N.75 OLA EC-19-085 J.55.00 O.50 J.20 OLA EC-19-085 J.55.00 O.50 J.20 OLA TU-19-086 J.26.00 J.55.00 O.50 J.20 TU-19-086 J.55.00 J.55.00 O.11 O.12 TU-19-086 H40.00 H40.00 O.00 O.11 O.12 TU-19-086 H40.00 H40.00 O.20 O.31 O.11 O.12 TU-19-086 H40.00 H40.00 O.20 O.22 O.31 O.11 O.12 TU-19-086 H40.00 O.20 O.20 O.22 O.23 O.20 O.22 O.24 O.20 O.24						0.60		A						-
CL-12/002 J.26.00 J.26.00 OLA OLA Including J.26.00 J.26.00 OLA OLA EC-19-085 J.30.00 J.26.00 J.26.00 J.26.00 Including Advo.77 M.14 N.75 OLA EC-19-085 J.55.00 O.50 J.20 OLA EC-19-085 J.55.00 O.50 J.20 OLA TU-19-086 J.26.00 J.55.00 O.50 J.20 TU-19-086 J.55.00 J.55.00 O.11 O.12 TU-19-086 H40.00 H40.00 O.00 O.11 O.12 TU-19-086 H40.00 H40.00 O.20 O.31 O.11 O.12 TU-19-086 H40.00 H40.00 O.20 O.22 O.31 O.11 O.12 TU-19-086 H40.00 O.20 O.20 O.22 O.23 O.20 O.22 O.24 O.20 O.24		-			1	and the second second second	and the second se							
EC:19:085 393:00 401.45 0.43 0.43 0.43 0.44 EC:19:085 458.25 482.15 23:30 0.15 0.14 EC:19:085 557:00 57.75 0.22 0.04 TU:19:086 235:00 255:00 0.55 0.55 TU:19:086 248.50 428.15 0.40 0.40 TU:19:086 248.50 0.40 0.40 0.41 0.42 TU:19:086 248.50 0.40 0.42 0.40 0.42 TU:19:086 440.40 48.60 0.70 0.15 0.16 Including 440.40 48.60 0.20 0.28 0.31 Including 480.00 2.00 0.28 0.31 Including 649.00 700.00 1.60 0.18 0.12 Including 681.00 700.00 2.00 0.42 0.76 Including 881.50 918.00 85.50 0.22 0.76 Including 881.40 130.00 144 0.85 0.25 0.25 0.25	 Contraction 					0.13	0.10		\sim					
including 400.70 401.45 0.75 0.99 179 EC-19-085 458.25 482.15 23.300 0.15 0.14 IC-19-085 557.00 57.27 5.75 0.22 0.04 IU-19-086 235.00 235.50 0.50 152 0.15 IU-19-086 245.00 284.50 249.10 0.60 0.11 0.02 IU-19-086 440.50 440.40 446.40 6.00 0.11 0.01 Including 440.40 446.40 6.00 0.13 0.01 Including 468.00 452.40 2.00 0.28 0.31 Including 468.00 450.0 0.18 0.12 0.42 Including 684.00 70.00 1.600 0.18 0.12 Including 685.00 70.00 0.20 0.48 0.25 Including 686.00 700.00 1.600 0.44 0.28 0.21 Including 878.40 892.40 14.00 1.36 0.76 Including 87	and the second sec	-				0.60	0.48							
EC13005 458.25 482.15 23.90 0.15 0.14 EC130065 557.00 577.5 0.22 0.04 TU-19086 248.50 249.10 0.60 0.50 0.55 TU-19086 235.00 235.60 0.50 0.55 0.57 0.12 0.60 TU-19086 248.50 486.50 0.60 0.11 0.42 0.77 0.22 0.06 TU-19086 406.50 418.40 11.90 0.11 0.12 0.15 0.16 0.16 0.16 0.16 0.16 0.17 0.16 0.16 0.16 0.16 0.16 0.17 0.18 0.16 0.17 0.18 0.16 0.11 0.17 0.18 0.16	EC-	19-085	393.00	401.45	8.45	0.20	0.29							
EC139085 567.00 57.75 0.22 0.04 TU-19086 235.00 235.50 0.50 192 0.51 TU-19086 235.00 245.50 249.10 0.66 0.50 0.52 TU-19086 279.00 284.85 1.585 0.21 0.07 0.11 0.12 TU-19086 406.50 418.40 1.190 0.11 0.12 0.26 Including 440.40 448.00 0.02 0.28 0.31 Including 450.04 485.00 20.00 0.28 0.31 Including 450.04 485.00 20.00 0.28 0.31 Including 693.00 700.00 2.00 0.28 0.31 Including 693.00 700.00 2.00 0.48 0.21 Including 878.40 92.40 14.30 128 0.76 Including 878.40 92.40 14.30 126 0.66 EC19-089 143.50 45.50 0.22 0.66 0.11 0.10 EC19-089	inc	cluding	400.70	401.45	0.75	0.99	1.79							
TU-19-086 235.00 235.50 0.50 1.92 0.81 TU-19-086 248.50 249.10 0.60 0.50 0.50 0.50 TU-19-086 279.00 224.85 5.85 0.21 0.007 TU-19-086 315.00 315.60 0.60 0.11 0.42 TU-19-086 440.40 488.00 47.60 0.15 0.16 including 440.40 488.00 2.00 0.28 0.30 including 450.40 52.40 2.00 0.28 0.30 including 466.00 488.00 2.00 0.28 0.30 including 684.00 700.00 16.00 0.18 0.12 TU-19-086 51.40 55.60 0.70 0.22 0.06 including 678.00 700.00 1.40 0.25 0.70 including 878.40 918.00 55.60 0.70 0.22 0.06 EC:19-086 118.00 55.60 0.70 0.22 0.06 1.01 including 878.4	EC-	19-085	458.25	482.15	23.90	0.15	0.14							
TU-19-086 248.50 249.10 0.60 0.50 0.55 TU-19-086 279.00 284.85 5.85 0.21 0.07 TU-19-086 315.00 315.00 315.00 315.00 315.00 315.00 TU-19-086 440.40 448.40 6.00 0.23 0.26 including 450.40 452.40 2.00 0.28 0.30 TU-19-086 563.00 57.60 94.60 0.11 0.10 including 486.00 488.00 2.00 0.28 0.30 TU-19-086 563.00 657.60 94.60 0.11 0.10 including 698.00 700.00 1.60 0.18 0.12 TU-19-086 684.00 700.00 0.40 0.24 including 918.00 700.00 0.40 0.24 including 918.00 700.00 1.00 0.24 including 934.00 918.00 1.00 0.14 0.85 icc19-088 143.25 144.95 1.70 0.22 0.06	EC-	19-085	567.00	572.75	5.75	0.22	0.04				*	-		
TU-19-086 279.00 284.85 5.85 0.21 0.07 TU-19-086 315.00 0.50 0.11 0.12 TU-19-086 406.50 418.40 11.90 0.11 0.12 TU-19-086 440.40 488.00 47.60 0.15 0.16 including 450.40 452.40 2.00 0.28 0.30 TU-19-086 514.00 528.90 14.90 0.08 0.06 TU-19-086 563.00 657.60 94.60 0.11 0.10 including 684.00 700.00 1.60 0.18 0.12 including 684.00 700.00 1.60 0.18 0.12 including 684.00 700.00 1.60 0.18 0.12 including 878.40 918.00 55.60 0.70 0.42 including 978.40 918.00 55.50 0.025 0.05 Icc.19-089 143.25 144.95 1.70 0.22 0.05 Icc.19-089 918.50 55.50 0.25 0.05	TU-	-19-086	235.00	235.50	0.50	1.92	0.51				200	200		
TU-19-086 315.00 315.60 0.60 0.11 0.42 TU-19-086 406.50 418.40 11.90 0.11 0.12 TU-19-086 440.40 446.40 6.00 0.23 0.26 including 440.40 446.40 6.00 0.23 0.26 including 480.00 47.60 0.15 0.16 including 480.00 480.00 0.00 0.28 0.30 TU-19-086 514.00 528.90 14.90 0.08 0.06 TU-19-086 684.00 700.00 16.00 0.18 0.12 including 698.00 700.00 14.00 0.24 0.70 TU-19-086 684.00 700.00 0.40 0.24 including 878.40 918.00 55.60 0.70 0.42 including 984.40 914.40 10.00 144 0.99 EC-19-089 183.50 55.50 0.25 0.55 C19-089 918.50 55.50 19.00 0.14 0.15 EC	TU-	-19-086	248.50	249.10	0.60	0.50	0.55					-		
TU-19-086 406.50 418.40 11.90 0.11 0.12 TU-19-086 440.40 488.00 47.60 0.15 0.16 including 450.40 452.40 2.00 0.28 0.30 including 450.40 452.40 2.00 0.28 0.30 TU-19-086 514.00 528.90 14.90 0.08 0.06 TU-19-086 563.00 657.60 94.60 0.11 0.10 including 649.00 700.00 2.00 0.43 0.25 TU-19-086 718.00 918.00 55.00 0.94 0.55 including 82.40 11.00 1.44 0.56 including 984.40 13.00 1.26 0.76 including 944.09 14.49 10.00 1.44 0.56 EC-19-089 445.50 425.50 6.00 0.13 0.15 EC-19-089 946.50 13.60 0.14 0.19 10.16 EC-19-089 946.50 13.50 0.13 0.15 10.16	TU-	-19-086	279.00	284.85	5.85	0.21	0.07				80			
TU-19-086 440.40 488.00 47.60 0.15 0.16 including 440.40 446.40 6.00 0.23 0.26 including 450.40 452.40 2.00 0.28 0.30 including 486.00 488.00 2.00 0.28 0.30 TU-19-086 513.00 657.60 94.60 0.11 0.10 Un-19-086 684.00 700.00 16.00 0.18 0.12 including 698.00 700.00 16.00 0.18 0.12 including 878.40 918.00 55.60 0.70 0.42 including 878.40 918.00 5.50 0.25 0.05 including 878.40 918.00 5.50 0.25 0.05 C:19-089 445.50 452.50 6.00 0.13 0.15 including 974.40 974.40 0.04 0.05 including 936.50 331.50 5.50 0.25 0.05 icc19-089 445.50 452.50 6.00 0.13 <t< td=""><td>TU-</td><td>-19-086</td><td>315.00</td><td>315.60</td><td>0.60</td><td>0.11</td><td>0.42</td><td></td><td></td><td></td><td>300</td><td>300</td><td></td><td></td></t<>	TU-	-19-086	315.00	315.60	0.60	0.11	0.42				300	300		
including 440.40 446.40 6.00 0.23 0.26 including 450.40 452.40 2.00 0.29 0.31 including 486.00 488.00 2.00 0.28 0.30 TU-19-086 514.00 528.90 14.90 0.08 0.06 TU-19-086 563.00 657.60 94.60 0.11 0.10 including 649.60 653.60 4.00 0.28 0.21 including 698.00 700.00 16.00 0.18 0.12 including 831.50 918.00 855.00 0.98 0.55 including 862.40 918.00 55.60 0.98 0.55 including 904.40 914.40 10.00 14 0.09 EC-19-089 415.00 428.60 13.60 0.14 0.09 EC-19-089 945.50 55.0 0.07 0.11 0.10 EC-19-089 485.00 6.00 0.13 0.15 incl.86.50m @ 0.40 g/t Au, 0.24% Cu m Clay altered intru EC-19-	TU-	-19-086	406.50	418.40	11.90	0.11	0.12							
including 450.40 452.40 2.00 0.29 0.31 including 486.00 488.00 2.00 0.28 0.30 TU-19-086 514.00 528.90 14.90 0.08 0.06 TU-19-086 653.00 4.00 0.28 0.21 including 649.60 653.60 4.00 0.28 0.21 including 698.00 700.00 16.00 0.18 0.12 including 698.00 700.00 2.00 0.43 0.25 TU-19-086 718.00 918.00 200.00 0.40 0.24 including 878.40 92.40 14.00 1.44 0.85 including 904.40 914.40 10.00 1.44 0.85 EC-19-089 143.25 14.495 1.70 0.22 0.06 EC-19-089 386.00 391.50 5.50 0.25 0.05 EC-19-089 143.50 14.00 1.44 0.85 EC-19-089 518.50 558.40 39.90 0.07 0.11 <td>TU-</td> <td>-19-086</td> <td>440.40</td> <td>488.00</td> <td>47.60</td> <td>0.15</td> <td>0.16</td> <td></td> <td>6</td> <td>40</td> <td></td> <td></td> <td></td> <td></td>	TU-	-19-086	440.40	488.00	47.60	0.15	0.16		6	40				
including 488.00 2.00 0.28 0.30 TU-19-086 514.00 528.90 14.90 0.08 0.06 TU-19-086 563.00 657.60 94.60 0.11 0.10 Including 649.60 653.60 4.00 0.28 0.21 TU-19-086 684.00 700.00 16.00 0.18 0.12 Including 698.00 700.00 2.00 0.43 0.25 Including 831.50 918.00 200.00 0.40 0.24 including 878.40 892.40 14.00 1.26 0.76 including 904.40 914.40 10.00 1.44 0.85 EC-19-089 143.25 144.95 1.70 0.22 0.06 EC-19-089 145.00 428.60 13.60 0.14 0.05 EC-19-089 145.50 425.50 0.01 0.10 1.17 EC-19-089 694.00 715.50 0.25 0.01 1.01 EC-19-089 755.50 19.00 0.14 0.15	inc	cluding	440.40	446.40	6.00	0.23	0.26				400	400		
including 488.00 2.00 0.28 0.30 TU-19-086 514.00 528.90 14.90 0.08 0.06 TU-19-086 563.00 657.60 94.60 0.11 0.10 including 649.60 553.60 4.00 0.28 0.21 TU-19-086 684.00 700.00 16.00 0.18 0.12 including 698.00 700.00 2.00 0.43 0.25 TU-19-086 684.00 700.00 2.00 0.40 0.24 including 831.50 918.00 200.00 0.40 0.24 including 878.40 892.40 14.00 1.26 0.76 including 904.40 914.40 1.40 1.26 0.76 EC-19-089 143.25 144.95 1.70 0.22 0.06 EC-19-089 446.50 452.50 6.00 0.13 0.15 EC-19-089 145.00 13.60 0.14 0.00 1.6 EC-19-089 946.50 552.05 1.50 0.10 <td< td=""><td>inc</td><td>cluding</td><td>450.40</td><td>452.40</td><td>2.00</td><td>0.29</td><td>0.31</td><td></td><td>an an</td><td>300</td><td>-</td><td></td><td></td><td></td></td<>	inc	cluding	450.40	452.40	2.00	0.29	0.31		an an	300	-			
TU-19-026 514.00 528.90 14.90 0.08 0.06 TU-19-026 563.00 657.60 94.60 0.11 0.10 including 649.60 653.60 4.00 0.28 0.21 including 649.60 653.60 4.00 0.28 0.21 including 698.00 700.00 2.00 0.43 0.25 TU-19-086 718.00 918.00 200.00 0.40 0.24 including 862.40 918.00 55.60 0.94 0.55 including 904.40 914.40 10.00 144 0.85 EC-19-089 143.25 144.95 1.70 0.22 0.06 EC-19-089 143.25 144.95 1.70 0.22 0.06 EC-19-089 145.00 428.60 13.60 0.14 0.08 EC-19-089 55.50 0.25 0.10 0.11 0.10 EC-19-089 545.50 19.00 0.14 0.18 0.15 0.10 0.10 EC-19-089 656.50 82	-					101429/002	and the state of the							
TU-19-086 563.00 657.60 94.60 0.11 0.10 including 649.60 653.60 4.00 0.28 0.21 TU-19-086 684.00 700.00 16.00 0.18 0.12 including 698.00 700.00 2.00 0.43 0.25 TU-19-086 718.00 918.00 200.00 0.40 0.24 including 878.40 918.00 55.60 0.94 0.56 including 946.00 918.00 55.60 0.94 0.56 including 964.00 914.40 10.00 1.44 0.85 EC-19-089 143.25 144.95 1.70 0.22 0.06 EC-19-089 145.50 55.50 0.25 0.05 200.00m @ 0.40 g/t Au, 0.24% Cu m m EC-19-089 445.50 55.84 39.90 0.07 0.11 0.10 EC-19-089 640.00 718.50 55.80 0.01 0.10 1.01 EC-19-089 736.50 75.50 19.00 0.14 0.15 56						and the second second			12		500	509		
including 649.60 653.60 4.00 0.28 0.21 TU-19-086 684.00 700.00 16.00 0.18 0.12 including 698.00 700.00 2.00 0.43 0.25 TU-19-086 718.00 918.00 200.00 0.40 0.24 including 831.50 918.00 855.50 0.70 0.42 including 878.40 92.40 14.00 1.26 0.76 including 904.40 914.40 10.00 1.44 0.85 EC-19-089 143.25 1.70 0.22 0.06 EC-19-089 143.50 55.50 0.02 0.05 EC-19-089 445.50 452.50 6.00 0.11 0.10 EC-19-089 518.50 558.40 39.90 0.07 0.11 EC-19-089 694.00 718.50 755.50 19.00 0.14 0.15 EC-19-089 766.50 820.50 54.00 0.10 <										40				
TU-19-086 684.00 700.00 16.00 0.18 0.12 including 698.00 700.00 2.00 0.43 0.25 TU-19-086 718.00 918.00 200.00 0.44 0.24 including 831.50 918.00 200.00 0.44 0.24 including 862.40 918.00 55.60 0.94 0.56 including 878.40 892.40 14.00 1.26 0.76 including 904.40 914.40 10.00 1.44 0.85 EC-19-089 143.25 144.95 1.70 0.22 0.06 EC-19-089 385.00 391.50 5.50 0.25 0.05 EC-19-089 446.50 452.50 6.00 0.13 0.15 EC-19-089 694.00 718.50 24.50 0.11 0.10 EC-19-089 694.00 718.50 24.50 0.11 0.10 EC-19-089 736.50 755.50 19.00 0.14 0.15 EC-19-089 838.50 7.70 0.12				11.4.1.4.0.4.1.4.0.4.1.4.0.4.1.1.4.1.1.				2						
including 698.00 700.00 2.00 0.43 0.25 TU-19-086 718.00 918.00 200.00 0.40 0.24 including 831.50 918.00 86.50 0.70 0.42 including 862.40 918.00 55.60 0.94 0.56 including 878.40 918.00 55.60 0.94 0.56 including 904.40 914.40 10.00 1.44 0.85 EC-19-089 143.25 144.95 1.70 0.22 0.06 EC-19-089 386.00 391.50 5.50 0.25 0.05 200.00 m@ 0.40 g/t Au, 0.24% Cu incl. 86.50 m@ 0.70 g/t Au, 0.24% Cu mcl. 86.50 m@ 0.70 g/t Au, 0.24% Cu mcl. 86.50 m@ 0.70 g/t Au, 0.24% Cu EC-19-089 58.40 39.90 0.07 0.11 0.10 EC-19-089 755.50 19.00 0.14 0.19 EC-19-089 765.50 820.50 54.00 0.10 0.10 EC-19-089 755.50 19		0				100 (100 (100))	1961, 1969, 1960.				iao	600		
TU-19-086 718.00 918.00 200.00 0.40 0.24 including 831.50 918.00 86.50 0.70 0.42 including 862.40 918.00 55.60 0.94 0.56 including 878.40 892.40 14.00 1.26 0.76 including 904.40 914.40 10.00 1.44 0.85 EC-19-089 143.25 144.95 1.70 0.22 0.06 EC-19-089 385.00 391.50 5.50 0.25 0.05 EC-19-089 446.50 452.50 6.00 0.13 0.15 EC-19-089 518.50 558.40 39.90 0.07 0.11 EC-19-089 694.00 718.50 24.50 0.11 0.10 EC-19-089 766.50 820.50 54.00 0.10 0.10 EC-19-089 766.50 820.50 54.00 0.10 0.10 EC-19-089 838.50 7.70 0.12 0.14 0.15 EC-19-089 830.80 838.50 7.70								085	ras					
including 831.50 918.00 86.50 0.70 0.42 including 862.40 918.00 55.60 0.94 0.56 including 878.40 892.40 14.00 1.26 0.76 including 904.40 914.40 10.00 1.44 0.85 EC-19-089 143.25 144.95 1.70 0.22 0.06 EC-19-089 386.00 391.50 5.50 0.25 0.05 EC-19-089 445.50 452.50 6.00 0.13 0.15 EC-19-089 584.00 39.90 0.07 0.11 0.10 EC-19-089 694.00 718.50 24.50 0.11 0.10 EC-19-089 765.50 820.50 54.00 0.10 0.10 EC-19-089 765.50 820.50 54.00 0.10 0.10 EC-19-089 765.50 820.50 54.00 0.10 0.10 EC-19-089 830.80 838.50 7.70 0.12 0.14 EC-19-089 854.50 862.50 8.00								N91						
including 862.40 918.00 55.60 0.94 0.56 including 878.40 892.40 14.00 1.26 0.76 including 904.40 914.40 10.00 1.44 0.85 EC-19-089 143.25 144.95 1.70 0.22 0.06 EC-19-089 386.00 391.50 5.50 0.25 0.05 EC-19-089 446.50 452.50 6.00 0.13 0.15 EC-19-089 518.50 558.40 39.90 0.07 0.11 EC-19-089 694.00 718.50 24.50 0.11 0.10 EC-19-089 766.50 820.50 54.00 0.10 0.10 EC-19-089 854.50 862.50 8.00 <	10 million (1997)							4CC	900	700		700		
EC-19-089 386.00 391.50 5.50 0.25 0.05 EC-19-089 415.00 428.60 13.60 0.14 0.09 EC-19-089 446.50 452.50 6.00 0.13 0.15 EC-19-089 518.50 558.40 39.90 0.07 0.11 EC-19-089 694.00 718.50 24.50 0.11 0.10 EC-19-089 736.50 755.50 19.00 0.14 0.15 EC-19-089 766.50 820.50 54.00 0.10 0.10 EC-19-089 786.50 838.50 7.70 0.12 0.14 EC-19-089 830.80 838.50 7.70 0.12 0.14 EC-19-089 1047.50 1080.50 33.00 0.18 0.15		0		1000 C 200		200 / J. C. L. 200 / 1	and the second second second	•	6				agond	
EC-19-089 386.00 391.50 5.50 0.25 0.05 EC-19-089 415.00 428.60 13.60 0.14 0.09 EC-19-089 446.50 452.50 6.00 0.13 0.15 EC-19-089 518.50 558.40 39.90 0.07 0.11 EC-19-089 694.00 718.50 24.50 0.11 0.10 EC-19-089 736.50 755.50 19.00 0.14 0.15 EC-19-089 766.50 820.50 54.00 0.10 0.10 EC-19-089 786.50 838.50 7.70 0.12 0.14 EC-19-089 830.80 838.50 7.70 0.12 0.14 EC-19-089 1047.50 1080.50 33.00 0.18 0.15									Š				Legend	
EC-19-089 386.00 391.50 5.50 0.25 0.05 EC-19-089 415.00 428.60 13.60 0.14 0.09 EC-19-089 446.50 452.50 6.00 0.13 0.15 EC-19-089 518.50 558.40 39.90 0.07 0.11 EC-19-089 694.00 718.50 24.50 0.11 0.10 EC-19-089 736.50 755.50 19.00 0.14 0.15 EC-19-089 766.50 820.50 54.00 0.10 0.10 EC-19-089 786.50 838.50 7.70 0.12 0.14 EC-19-089 830.80 838.50 7.70 0.12 0.14 EC-19-089 1047.50 1080.50 33.00 0.18 0.15		<u> </u>					and the second sec		~ 5	aud		800	Tecto	nic breccia
EC-19-089 386.00 391.50 5.50 0.25 0.05 EC-19-089 415.00 428.60 13.60 0.14 0.09 EC-19-089 446.50 452.50 6.00 0.13 0.15 EC-19-089 518.50 558.40 39.90 0.07 0.11 EC-19-089 694.00 718.50 24.50 0.11 0.10 EC-19-089 736.50 755.50 19.00 0.14 0.15 EC-19-089 766.50 820.50 54.00 0.10 0.10 EC-19-089 786.50 838.50 7.70 0.12 0.14 EC-19-089 830.80 838.50 7.70 0.12 0.14 EC-19-089 1047.50 1080.50 33.00 0.18 0.15														
LCC19-089 415.00 428.60 13.60 0.14 0.09 EC-19-089 446.50 452.50 6.00 0.13 0.15 EC-19-089 518.50 558.40 39.90 0.07 0.11 EC-19-089 694.00 718.50 24.50 0.11 0.10 EC-19-089 736.50 755.50 19.00 0.14 0.15 EC-19-089 736.50 755.50 19.00 0.14 0.10 EC-19-089 766.50 820.50 54.00 0.10 0.10 EC-19-089 830.80 838.50 7.70 0.12 0.14 EC-19-089 854.50 862.50 8.00 0.17 0.19 EC-19-089 1047.50 1080.50 33.00 0.18 0.15								50.40.000	- 4	800		-	Clay	altered intrusiv
EC-19-089 736.50 755.50 19.00 0.14 0.15 EC-19-089 766.50 820.50 54.00 0.10 0.10 EC-19-089 830.80 838.50 7.70 0.12 0.14 EC-19-089 854.50 862.50 8.00 0.17 0.19 EC-19-089 1047.50 1080.50 33.00 0.18 0.15									<td>aug</td> <td></td> <td>ö</td> <td></td> <td></td>	aug		ö		
EC-19-089 736.50 755.50 19.00 0.14 0.15 EC-19-089 766.50 820.50 54.00 0.10 0.10 EC-19-089 830.80 838.50 7.70 0.12 0.14 EC-19-089 854.50 862.50 8.00 0.17 0.19 EC-19-089 1047.50 1080.50 33.00 0.18 0.15												12	Intrus	sive
EC-19-089 736.50 755.50 19.00 0.14 0.15 EC-19-089 766.50 820.50 54.00 0.10 0.10 EC-19-089 830.80 838.50 7.70 0.12 0.14 EC-19-089 854.50 862.50 8.00 0.17 0.19 EC-19-089 1047.50 1080.50 33.00 0.18 0.15	1100000		1.1017.0				100000000000					0		
EC-19-089 736.50 755.50 19.00 0.14 0.15 EC-19-089 766.50 820.50 54.00 0.10 0.10 EC-19-089 830.80 838.50 7.70 0.12 0.14 EC-19-089 854.50 862.50 8.00 0.17 0.19 EC-19-089 1047.50 1080.50 33.00 0.18 0.15													Volca	INICS
EC-19-089 766.50 820.50 54.00 0.10 0.10 EC-19-089 830.80 838.50 7.70 0.12 0.14 EC-19-089 854.50 862.50 8.00 0.17 0.19 EC-19-089 1047.50 1080.50 33.00 0.18 0.15	1. 10.00000						and the second s					~	1	
EC-19-089 830.80 838.50 7.70 0.12 0.14 EC-19-089 854.50 862.50 8.00 0.17 0.19 EC-19-089 1047.50 1080.50 33.00 0.18 0.15										1100			17110	
EC-19-089 854.50 862.50 8.00 0.17 0.19 EC-19-089 1047.50 1080.50 33.00 0.18 0.15	L Records												AZUC	AK
EC-19-089 1047.50 1080.50 33.00 0.18 0.15	2010 C											44	MINERALS LT	D.
CI055 GEGIOII LC-13-003/033							0.000/00/200			1200				
including 1047.50 1049.00 1.50 0.32 0.80 +/- 25m, Looking 90° including 1072.50 1076.50 4.00 0.60 0.46 El Cobre Property EC-19-093 105.00 116.20 11.20 0.33 0.07 9 100 Veracruz State, Mexico	1													
Including 10/2.50 10/6.50 4.00 0.60 0.46 Fill El Cobre Property EC-19-093 105.00 116.20 11.20 0.33 0.07 Fill Veracruz State, Mexico		<u> </u>	1		A CONTRACTOR OF A	and the second second			68					
EC-19-093 105.00 116.20 11.20 0.33 0.07 Veracruz State, Mexico									Ŏ,	tao		EIG	Cobre Proper	ty
									13			Verac	ruz State, Me	xico
EC 19-093 430.90 435.40 4.50 0.28 0.06		-19-093	430.90	435.40	4.50	0.28	0.06		Ċ,			0m		250m
EC-19-093 591.00 594.75 3.75 0.16 0.05 44 0m 250m 2,174,000mN 2,173,750mN 2,173,500mN 2,173,250mN 2,173,000mN 2,172,500mN 2,1	EC-													

El Cobre: New Target Area



- Mineral vectoring study by CODES Analytical Laboratory of the University of Tasmania identifies new target for possible central porphyry system
- Used chlorite and epidote samples collected across project
- Effectiveness established at porphyry systems such as El Teniente, Resolution, Batu Hijau
- Study indicates El Cobre district likely contains a fertile medium to large sized porphyry system
- Area identified by study coincides with a deep IP geophysical anomaly within an area of moderate magnetic response
- Area also coincides with mapped lithocap alteration with clear zoning including a central diasporepyrophyllite-shallow alunite/dickite (see figure)
- Only limited drill testing to date

Responsible and Transparent Operations

- Azucar's operations place a priority on transparency, education, governance, and the health and safety of our employees
- > We have deep respect for the national, state and local environments within which we operate. We believe responsible mineral discovery and development should carry tangible benefits for our host communities and countries









Why Invest in Azucar?

- Globally-significant porphyry district with excellent infrastructure
- Established significant resource at Norte Zone
- > Targets validated by drilling success in 5 areas across ~4-5km of strike
- Strategic investment by Newcrest validates project potential
- > Still in early stages of defining the potential of El Cobre area
- Management has been exploring in Mexico since 1992



Additional Notes on Mineral Resource Estimate

- The Mineral Resource Estimate was prepared by Sue Bird M.Sc., P.Eng. of Moose Mountain Technical Services, the QP, in accordance with NI 43-101, and with an effective date of August 3, 2020.
- Mineral Resources are not Mineral Reserves and do not have demonstrated economic viability.
- The NSR and AuEq values were calculated using US\$1,500/oz gold, US\$3.00/lb copper and US\$18/oz silver, and using metallurgical recoveries of 88% for gold and copper, and 70% for silver. Smelter terms and offsite costs have been applied as follows: gold payable = 94%, copper payable = 96.5%, silver payable = 90%, gold refining costs = US\$5.00/oz, silver refining costs = US\$0.50/oz, copper treatment and offsite (transportation) costs = US\$0.30/lb. NSR royalty = 2.5%. The final equations for NSR and AuEq are:
 - NSR = Au*(US\$44.04*88%) + Cu%*(US\$2.53*88%) + Ag*(US\$0.49*70%);
 - AuEq = Au(g/t) +1.27*Cu(%) + 0.009*Ag(g/t).
- The MRE has been confined by a "reasonable prospects of eventual economic extraction" pit using 45 degree slopes, with the pit size determined at a gold price of US\$1,950/oz, a copper price of US\$4.50/lb and a silver price of US\$28.50/oz. The mining costs used are US\$2.00/tonne. A process cost of US\$12.00/tonne is used as the cutoff of processed material.
- The specific gravity of the deposit is estimated to be 2.68
- Numbers may not add due to rounding.

QA/QC Procedures and Technical Report for Norte Zone Mineral Resource Estimate ("MRE")

Details of the MRE are continued in the Project Technical Report, which was prepared in accordance with NI 43-101, and is titled ""NI 43-101 Technical Report Mineral Resource Estimate on the El Cobre Copper-Gold-Silver Property Veracruz State, Mexico", is dated November 13, 2020 and is available under the Company's profile on SEDAR (<u>www.sedar.com</u>). The Technical Report was authored by Kris Raffle, P.Geo. of APEX Geoscience Ltd., and Sue Bird, M.Sc., P.Eng. of Moose Mountain Technical Services both of whom act as independent consultants to the Company, and are Qualified Persons (QPs) as defined by National Instrument 43-101 ("NI 43-101").

The analyses which underpin the MRE were carried out at ALS Chemex Laboratories at Guadalajara, Zacatecas, Mexico; and North Vancouver, Canada using industry standard analytical techniques. For gold, samples were first analysed by fire assay and atomic absorption spectroscopy ("AAS"). Samples that returned values greater than 10 g/t gold using this technique were then re-analysed by fire assay but with a gravimetric finish. For copper, samples were first analysed by Inductively Coupled Plasma – Atomic Emission Spectroscopy ("ICP-AES"), with four acid digestion. Samples that returned values greater than 10000 g/t copper using this technique were then re-analysed by HF-HNO3-HCLO4 digestion with HCL leach and ICP-AES finish. Blanks, field duplicates and certified standards were inserted into the sample stream as part of Azucar's quality assurance and control program. The QPs detected no significant QA/QC issues during review of the data. Azucar is not aware of any drilling, sampling, recovery or other factors that could materially affect the accuracy or reliability of the data referred to herein.

Azucar Minerals Ltd.'s Qualified Person as defined by National Instrument 43-101 is Mr. Norm Dircks, P.Geo,. Mr. Dircks has reviewed and approved the technical information in this presentation.

Contact Us

Azucar Minerals



Morgan Poliquin, CEO rockman@azucarminerals.com Doug McDonald, Executive VP dmcdonald@azucarminerals.com Korm Trieu, CFO ktrieu@azucarminerals.com

Our Headquarters are located in Vancouver, Canada PLEASE CONTACT US BY MAIL: Suite 210-1333 Johnston Street, Vancouver, BC, Canada, V6H 3R9 PHONE: +1 604 689 7644 or E-MAIL: <u>info@azucarminerals.com</u>